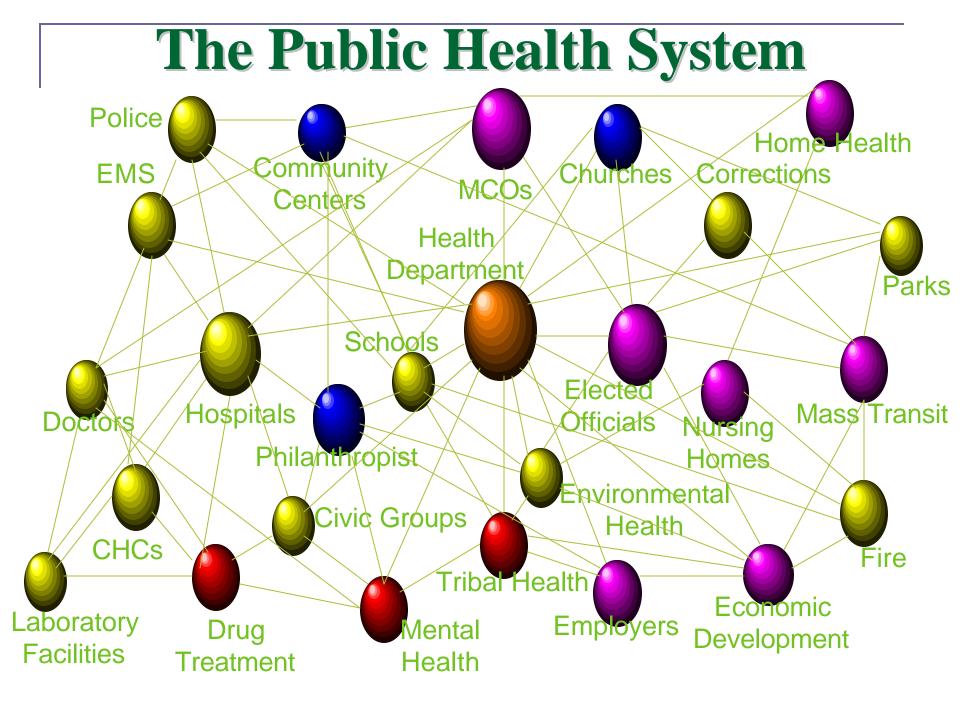
## Public Health Infrastructure

Healthy Kansans 2010 Steering Committee Meeting May 12, 2005

### Description of the Problem

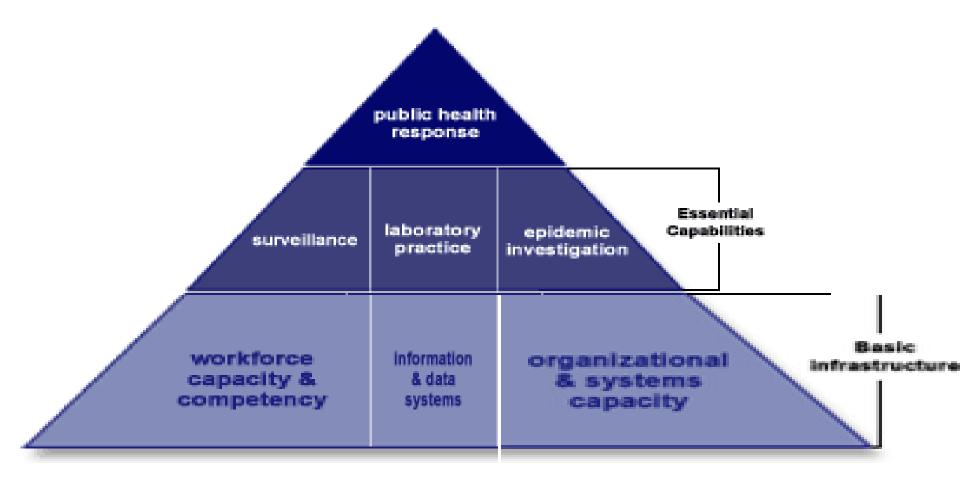
The nation's public health system is a complex network of people, systems, and organizations working at the local, state, and national levels



## **Description of the Problem**

- The public health infrastructure is just one component of the public health system
- ■The three components of the public health infrastructure are workforce capacity and competency, information and data systems, and organizational capacity

## **Pyramid of Preparedness**



Source: Centers for Disease Control and Prevention (CDC

## Description of the Problem

•The public health infrastructure is a complex web of practices and organizations that has been characterized as in "disarray"

# How Are We Addressing This Issue in Kansas Now?

- HP 2010 Objective 23-10 (Skilled Workforce)
  - Increase the proportion of public health agencies that provide continuing education to develop competency in essential public health services for their employees
- HP 2010 Objective 23-11 (Effective Public Health Organizations)
  - Increase the proportion of public health agencies that meet national performance standards for essential public health services

#### **Current Kansas Initiatives**

- Assessment and planning for needs of the Kansas public health workforce
- Training programs to increase competencies of the current workforce

# What is the KANSAS PUBLIC HEALTH LEADERSHIP INSTITUTE?

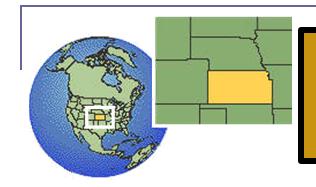
- Year-long training program for high potential public health leaders.
- Coordinated by the Kansas Public Health Workforce and Leadership Development (WALD) Center.
- Develops leadership knowledge, skills, and competencies.
- Strengthens organizational effectiveness.
- Positively impacts the public health system in Kansas.

#### **KPHLI Scholars**

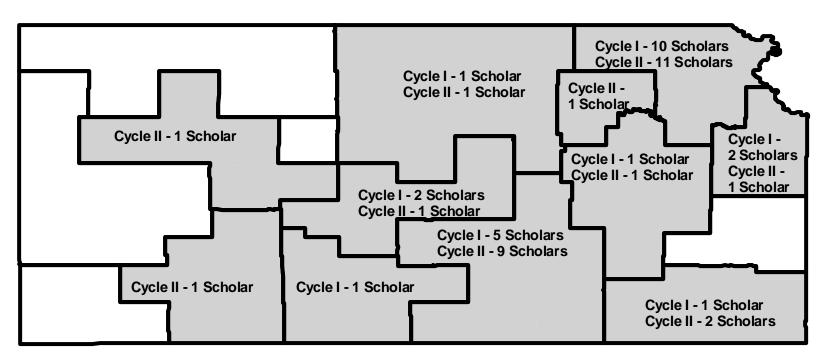
- First cycle of 23 scholars was admitted in 2003 and graduated in 2004
- Second cycle of 29 scholars is now active
- Recruitment for third cycle is now in progress



KPHLI faculty and Cycle II KPHLI scholars



#### KPHLI Scholars by Kansas Bioterrorism Preparedness Region



KPHLI scholars have been recruited from 11 of the state's 15 bioterrorism preparedness regions

# Cycle I KPHLI Scholar Capstone Topics

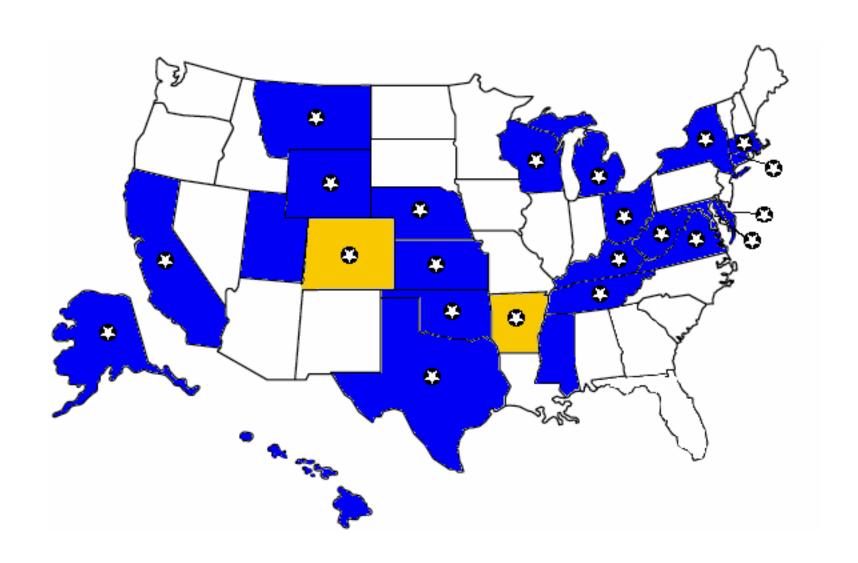
- •Health Policy Development for Diverse Populations
- Culturally Competent Health Interventions and Data Collection
- Rural Telemedicine
- Emergency Response in Clinical Laboratories
- •Media Relations and Preparedness Communication Needs
- •Educational Needs Assessment and Professional Training Needs
- Community Health Assessment and Coalitions
- Organizational Governance Improvement
- •Revenue for Local Health Departments
- Anti-Tobacco Policy and Program Development
- School Health and Exercise Promotion
- Public Health Effects of Family Roles



#### What is TRAIN?

- TRAIN is a web based tool for training the public health community and its partners
- TRAIN Kansas is part of the national Training Finder network
- TRAIN is a project of the Public Health Foundation and 23 affiliate states.
- TRAIN is becoming the central location for public health related training in Kansas
- TRAIN is being considered as the training portal for the emergency readiness workforce in Kansas

### **TRAIN State Affiliates**



#### **KS-TRAIN News**

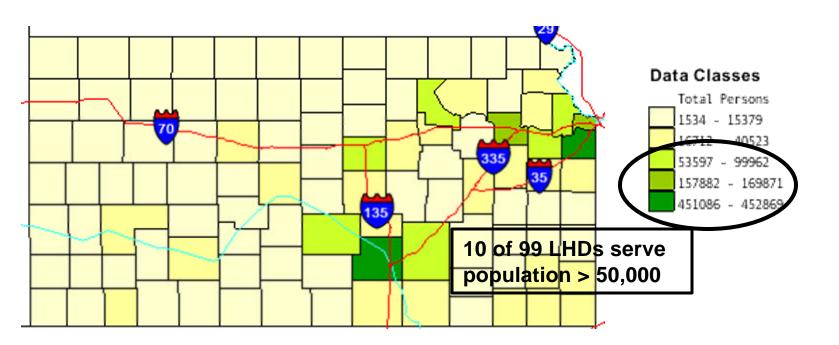
- Currently there are 1,715 learners using KS-TRAIN,48 approved course providers, and 691 national courses listed on the system
- Subject Areas on KS-TRAIN include chronic diseases, injury/violence, substance abuse, physical activity, maternal child health and more
- Kansas Course providers are encouraged to correlate their proposed training to meet public health workforce competencies

#### **Current Kansas Initiatives**

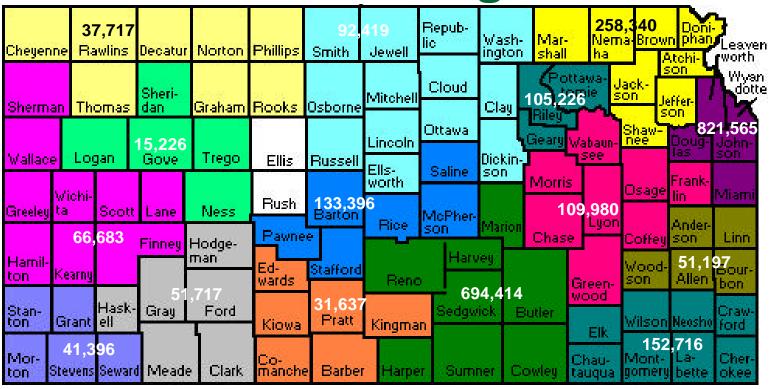
 KALHD local public health department regionalization/Track and Trend project

# **Existing Local Public Health System in Kansas**

Kansas	Decentralized	99	90	7	2



### **Public Health Regions**



- 103 of 105 Counties Participating
- 11 of 15 Regions Service Population >50,000

# Local Public Health Capacity Development Capacity Assessments Year 2

- Local Public Health Capacity Inventory using Assessment Tool Designed by CDC
  - Data Analysis by Region
  - Regions Presented Findings at KALHD Mid-Year Meeting
  - Gap Analysis Tool for Regional Capacity Planning and Development
- Developing on-going Performance Management System

## Local Public Health Capacity Development Current Issues

#### Regional Sustainability

- Regional training- building relationships
- Regional exercises
  - Test Surge Capacity
  - Test Information/Communications Systems
- Data aggregation/analysis by region
- Regional Best Practices

#### Implementation of Performance Management System

#### Use NPHPS Framework with other initiatives

- Workforce Development
- Systems Development

# What Are Kansas' Assets for Improving This Health Issue?

- Strong existing partnerships within the state among practice, academic, and research-oriented organizations
- State, regional and national resources for training, performance measurement
- Demonstrated momentum to build workforce and organizational capacities

# What Are Barriers or Liabilities That Are Limiting Progress in Kansas?

- Continued funding to support training and education efforts
- Competing resource demands at individual and organizational level
- State, local resources to support performance measurement efforts
- Current management information systems have limited capacity to support performance measurement

#### Recommendations

- Establish baseline data regarding Kansas public health workforce composition and capacity
- Assure dedicated resources for public health workforce development
- Continue development/assessment of local performance measurements within Track and Trend project
- Consider implementation of National Public Health Performance Standards assessments, beginning at state level

Shirley Orr, MHS, ARNP, CNAA
Director, Local Health Section
KDHE Office of Local and Rural Health
1000 SW Jackson, Suite 340
Topeka, KS 66612
785.296.7100
316.250.6940 (cell)
785.296.1231 (fax)